

Covered in this Workbook:


- The consonants z, j
- The consonant blends th, sh, zh, ch

...Fly with phonics...

- Lesson 5 Revision
- Answers to all worksheets

Lesson 5 Phonics Workbook

Teaching notes for parents



This book contains all of the worksheets for Lesson 5 from **www.phonics.com**.

There are three worksheets for each of the featured phonemes in the lesson. The activities are designed to reinforce and extend the knowledge that has been learned from the Lesson 5 Soundcards. The Soundcards are the first stage of each lesson. Your child should watch and listen to a single Soundcard slideshow for one phoneme before attempting the corresponding activity pages. The slideshow sounds out the phoneme (or sound) and includes examples of the sound's usage, such as:

- 1. At the beginning of the word (initial)
- 2. Within a word (medial)
- 3. At the end of a word (final).

The Handwriting activities are for writing practice of the phoneme on its own and within words. Forming these letters is an important part of the teaching process and should always be completed before moving on to the next phoneme in the lesson.

The Revision activities at the end of the book are written to include all of the Lesson 5 phonemes and should be completed successfully before moving on to Lesson 6.

Answers for every page are included at the back of the book. There are 7 downloadable workbooks — one for each of the lessons on **www.phonics.com**.

www.Phonics.com



Consonant sound 'z'

Help Zara get to the zoo! Find the path by coloring the maps yellow if you hear a 'z' sound in the picture name.

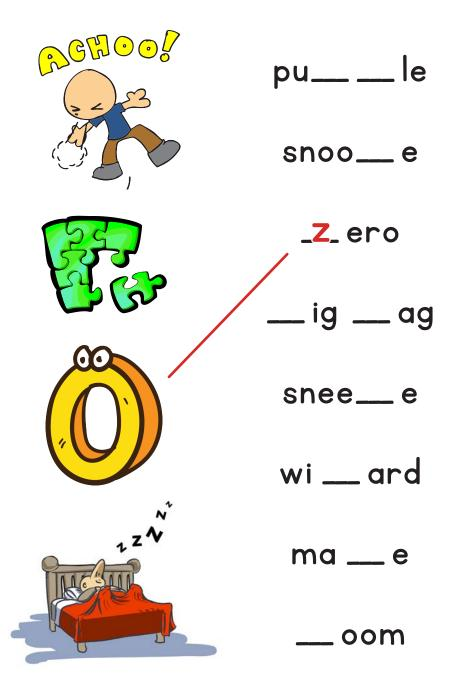




2


Consonant sound 'z'

Complete the words. Match each word to its picture by drawing a line.








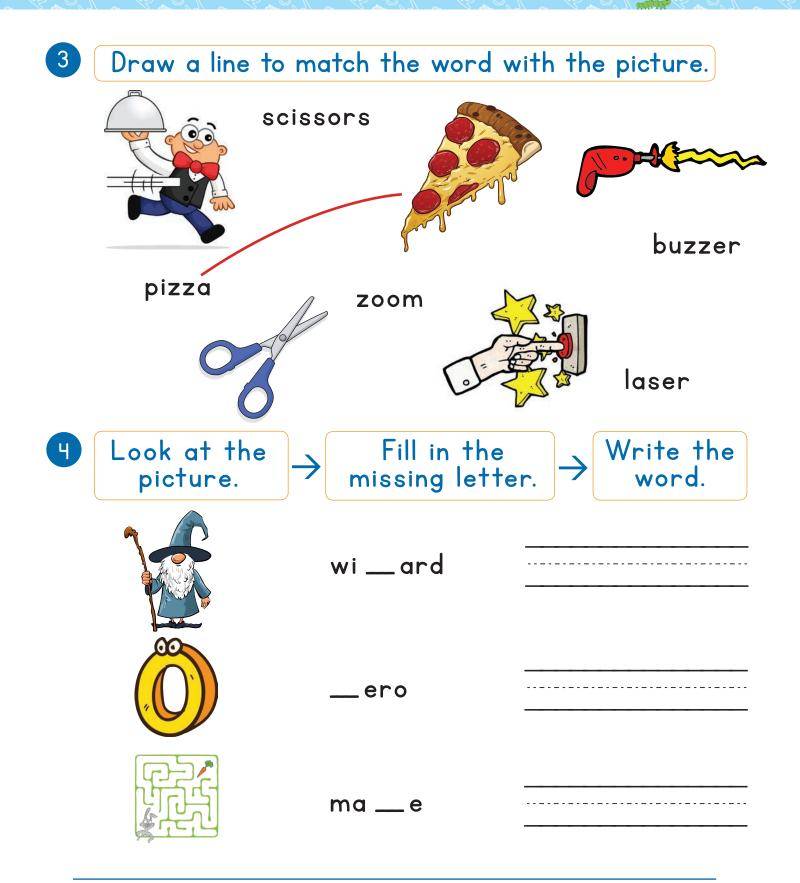


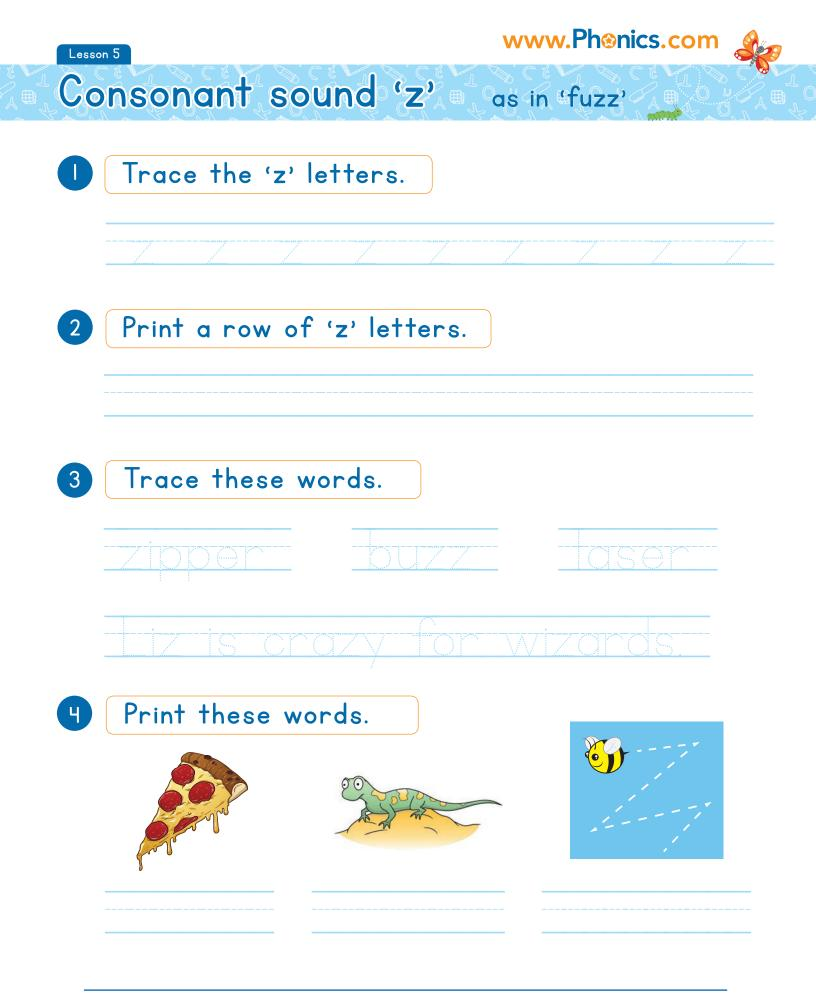




www.Phonics.com

Consonant sound 'z' as in 'fuzz'








Initial sound 'j'

Help Jill get to the gym! Find the path by coloring the street signs orange if you hear a 'j' sound at the start of the picture name.

www.Phonics.com



© Blake Education 2015 www.phonics.com


2

Initial sound 'j'

www.Phenics.com



Complete the words. Match each word to its picture by drawing a line.





Circle the pictures with the 'j' sound.









jet

rice

jam

juggle



cage

juice





goat

2 Circle all the words with the 'j' sound. Jill tells jokes on stage.

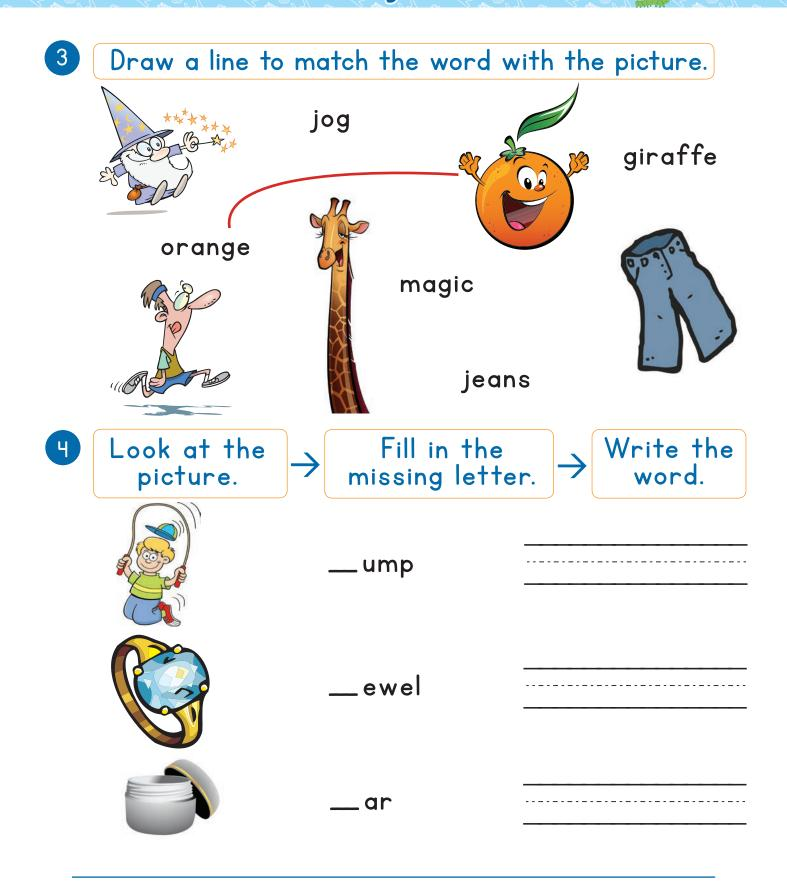
Raj just eats peanut butter and jam.

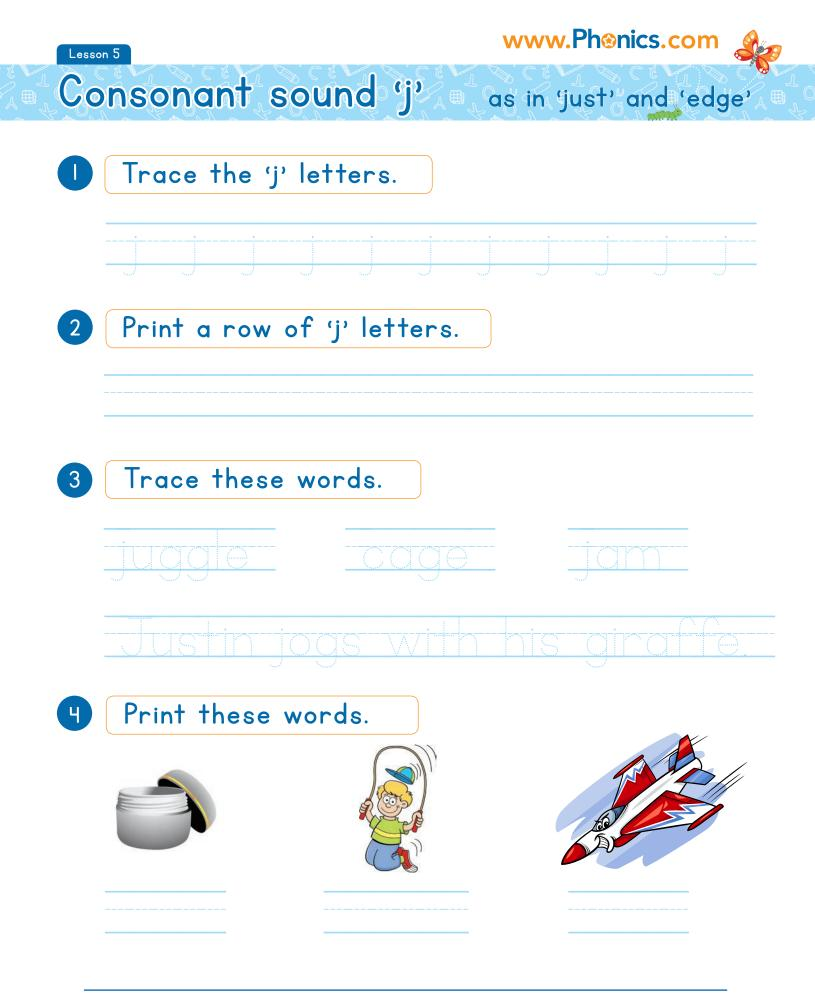
Jake's job is turning pages.

www.Ph@nics.com

as in 'just' and 'edge'

Consonant sound 'j'






© Blake Education 2015 www.phonics.com

Lesson 5 Consonant blend 'th' (voiced) as in 'other'


Help Pete the Python slither to his cave. Find the path by coloring the rocks green if you hear a 'th' sound in the picture name.



Lesson 5 www.Ph@nics.com Consonant blend 'th' (voiced) as in 'other'

Complete the words. Match each word to its picture by drawing a line.

2



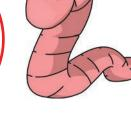
ſ




Circle the pictures with the 'th' sound.




weather



worm





fish

sunbathe





leather

monkey





phone

2 Circle all the words with the 'th' sound.

Mybrother and I played together.

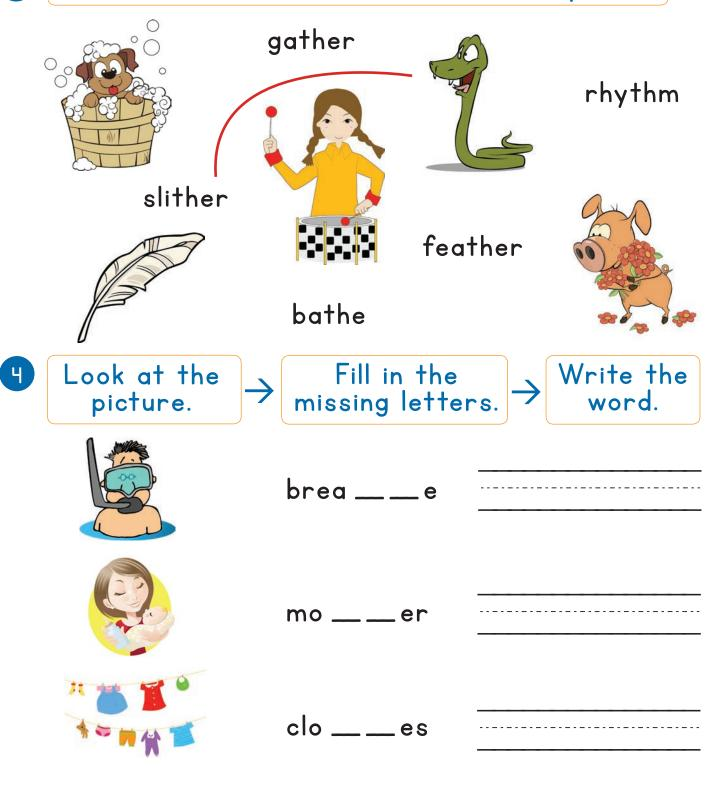
His father tossed the ball to them.

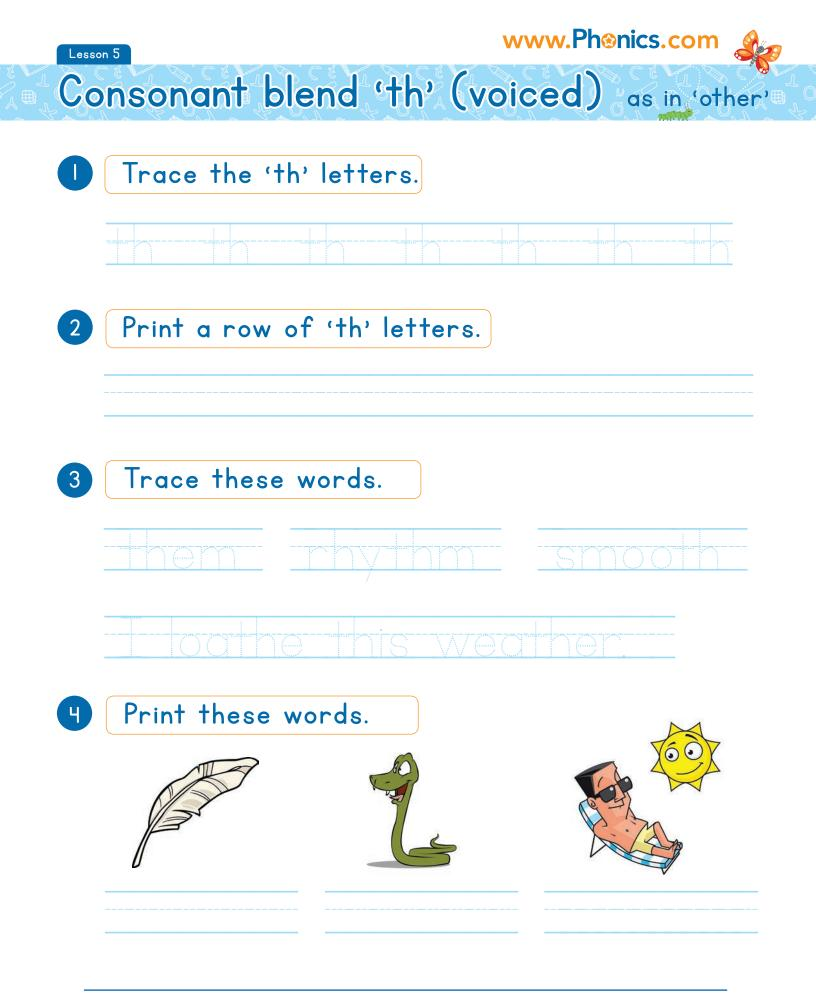
They gathered some feathers.

www.Ph@nics.com Consonant blend 'th' (voiced) as in 'other'

Draw a line to match the word with the picture.

3





© Blake Education 2015 www.phonics.com

(7

www.Ph@nics.com

Consonant blend 'th' (unvoiced) as in 'thing'

Help Theo celebrate his birthday. Find the path by coloring the balloons pink if you hear a 'th' sound in the picture name.




2

www.Phenics.com

Consonant blend 'th' (unvoiced) as in 'thing'

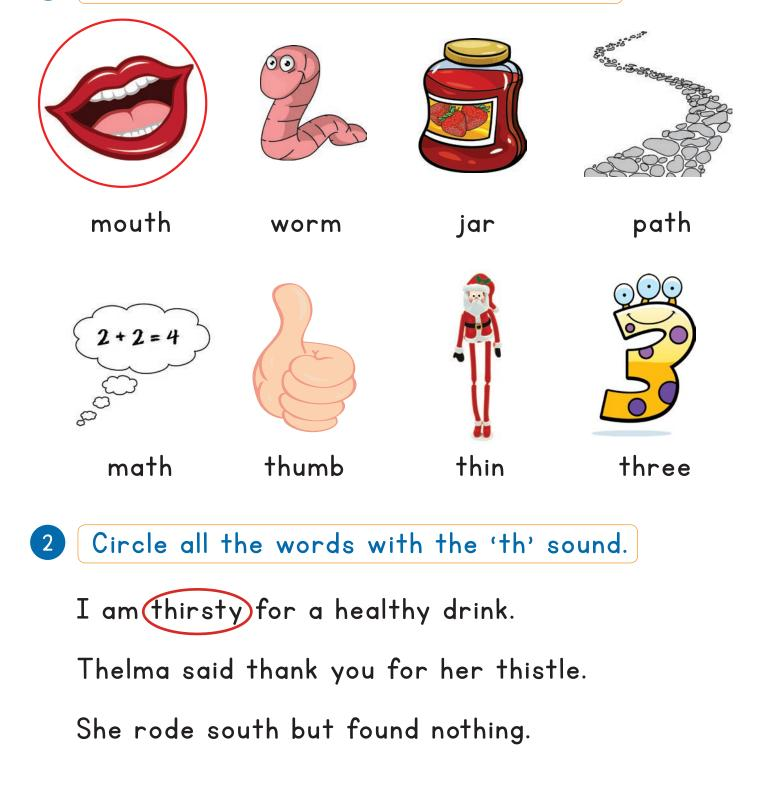
Complete the words.

Match each word to its picture by drawing a line.





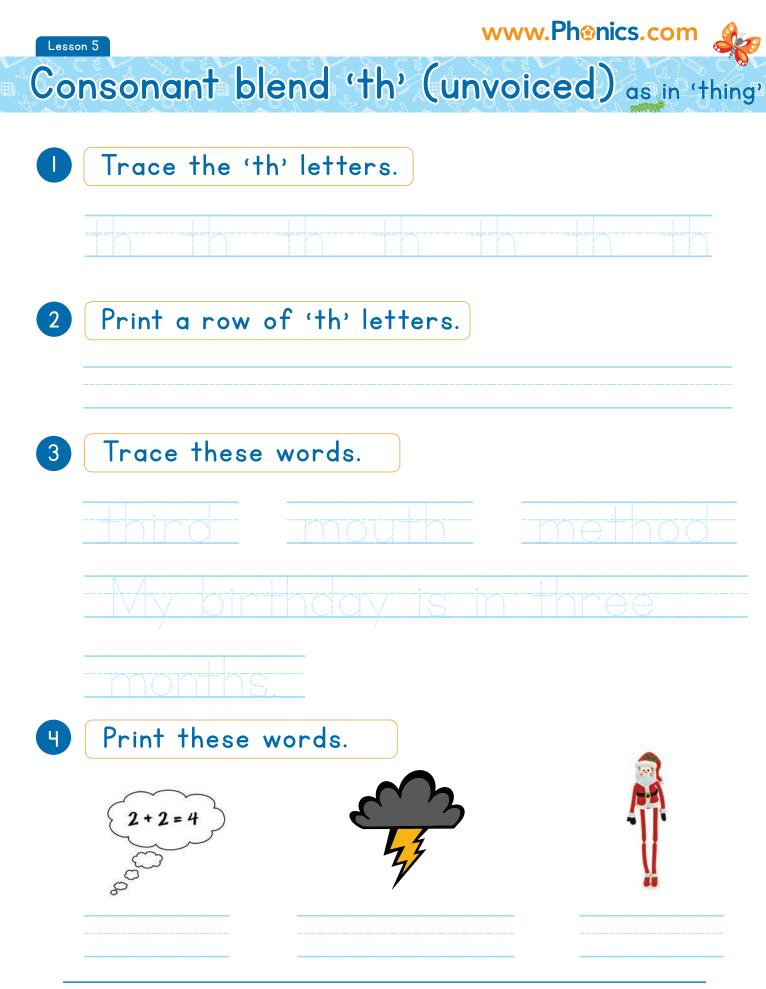
Circle the pictures with the 'th' sound.



www.Ph@nics.com Consonant blend 'th' (unvoiced) as in 'thing'

Draw a line to match the word with the picture.





Initial sound 'sh'

Lesson 5

Help Shawn the sheep get to the barn! Find the path by coloring the circles green if you hear a 'sh' sound at the start of the picture name.



2

Initial sound 'sh'

Complete the words. Match each word to its picture by drawing a line.





Circle the pictures with the 'sh' sound.







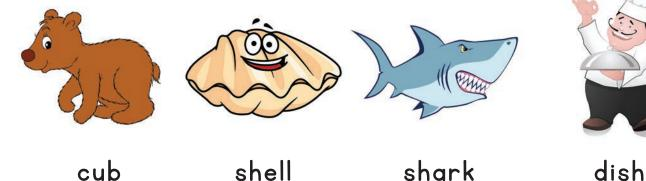


sharp

radish

wash

lotion



CUD SNEII SNAFK AIS

2 Circle all the words with the 'sh' sound.

She shakes her cash.

Shane thinks his fresh fish is shiny.

Shona went to the seashore.

www.Phonics.com

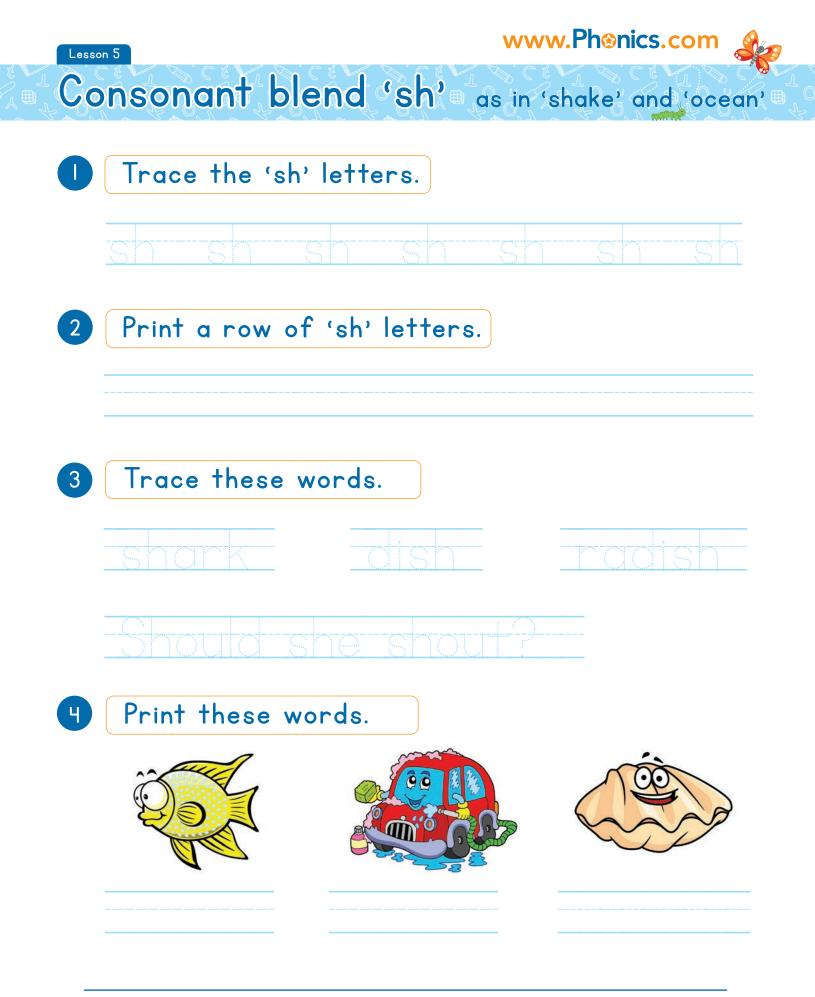
See.

Consonant blend 'sh' as in 'shake' and 'ocean'

3

Draw a line to match the word with the picture.






© Blake Education 2015 www.phonics.com



Consonant blend 'zh'

Lesson 5

Help Penny the pirate get to the treasure! Find the path by coloring the holes brown if you hear a 'zh' sound in the picture name.



2

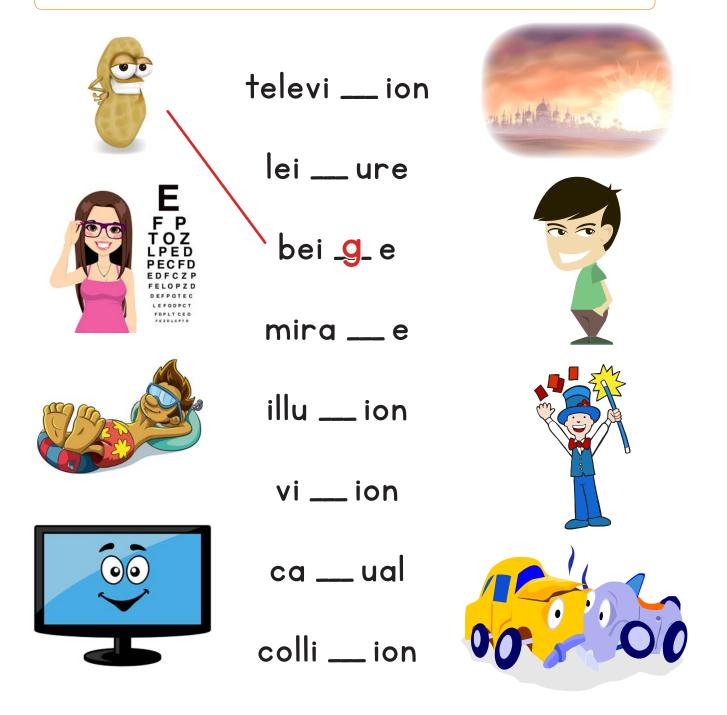
www.Phonics.com

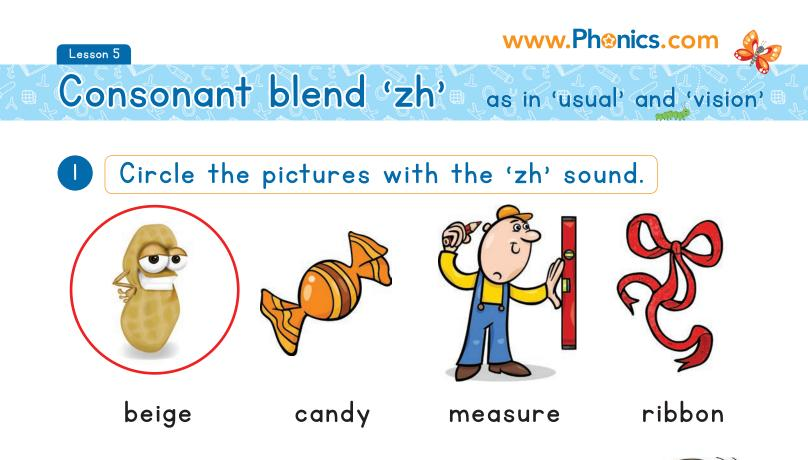


Consonant blend 'zh'


Complete the words.

Match each word to its picture by drawing a line.





tiger



bugle

jump

2 Circle all the words with the 'zh' sound.

The casual shoes are over there. I usually like division best.

The doctor measured my vision.

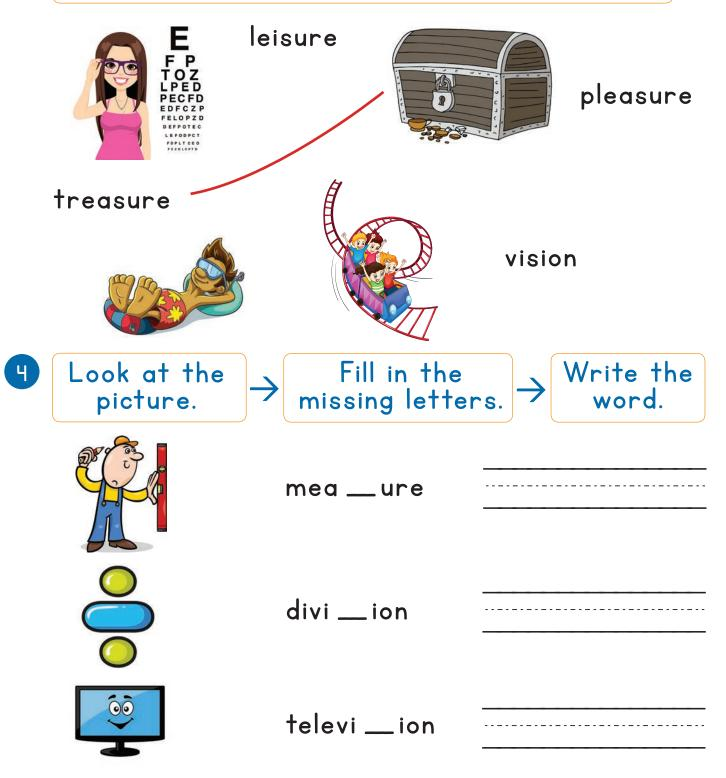
Consonant blend 'zh' as in 'usual' and 'vision'

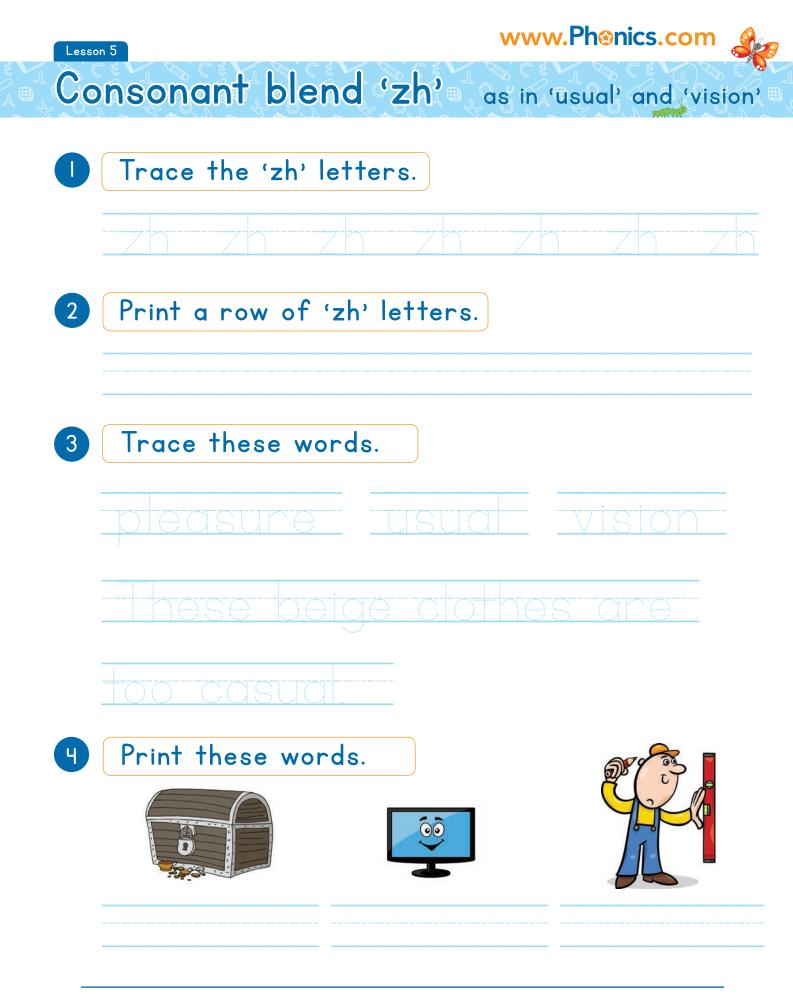
Lesson 5

3

Draw a line to match the word with the picture.

www.Ph@nics.com






Initial sound 'ch'

Lesson 5

Help Charlie the chimp get to his tree! Find the path by coloring the bananas yellow if you hear a 'ch' sound at the start of the picture name.




2



Initial sound 'ch'

Complete the words. Match each word to its picture by drawing a line.

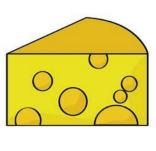


GH




Circle the pictures with the 'ch' sound.









cheese

question

sandwich

foot book chest

chin

2



Charles)chants in March.

Lamb chops are good for lunch.

Cheetahs are such fast runners.


www.Phenics.com

_ . _ . _ . _ . _ . _ . _ . _ . _ .

Consonant blend 'ch' as in 'catch' and 'future'

Draw a line to match the word with the picture. 3 picture stitch chain scratch chicken Fill in the Look at the Write the Ч missing letters. word. picture. pat ____ _ ___ air

wit ____



© Blake Education 2015 www.phonics.com

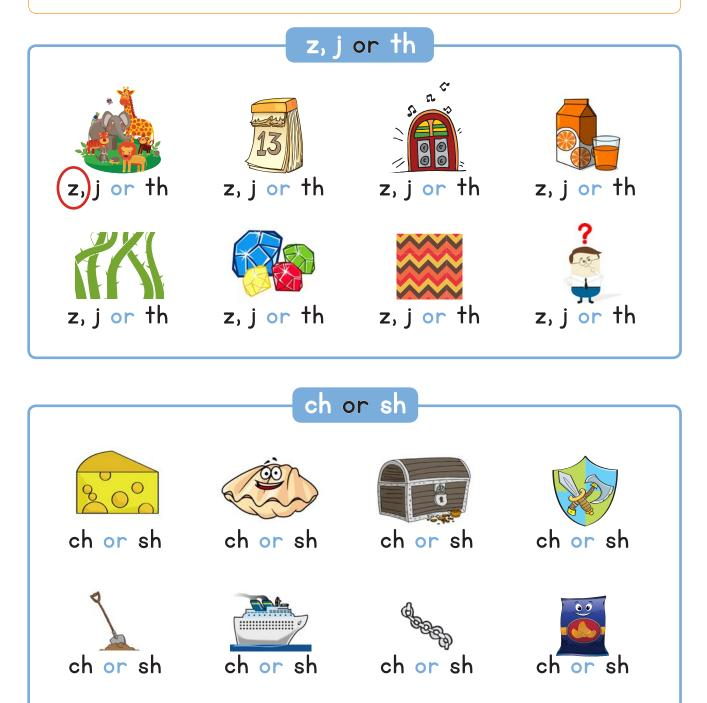


Trace the letters at the beginning of each row. Color each picture whose name begins with that letter sound.





Say the name of each picture. Circle the letter that makes its beginning sound.

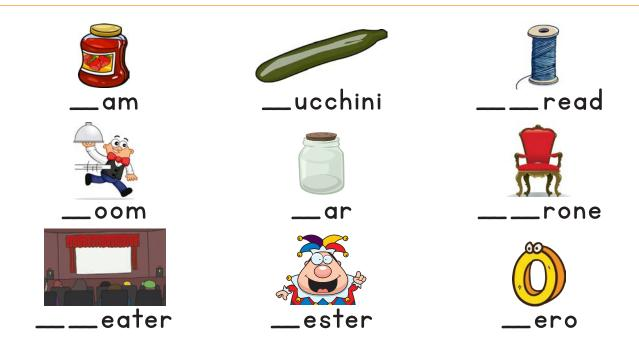




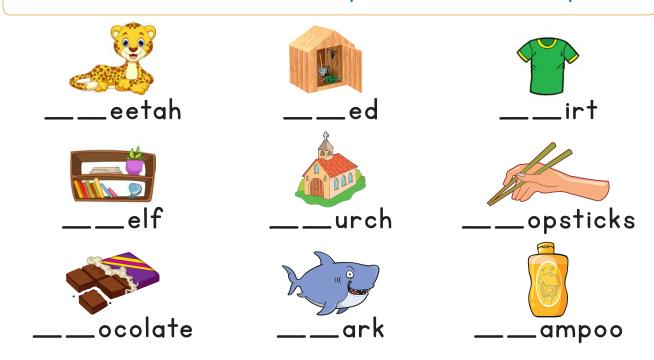
3

Ч

Write z, j or th on each line to complete the name of the picture.



Write ch or sh on each line to complete the name of the picture.



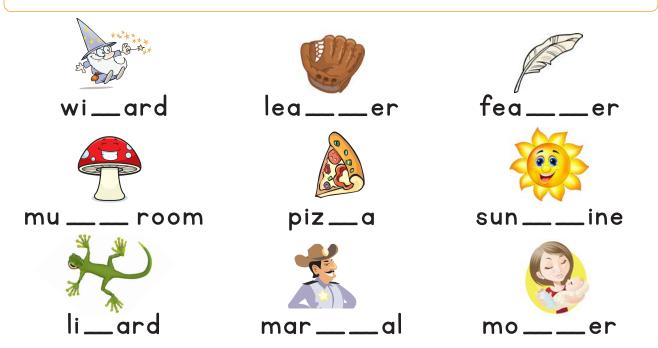
© Blake Education 2015 www.phonics.com



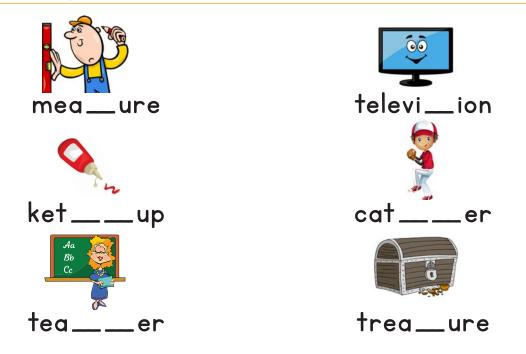
Write z, sh or th on each line to complete the name of the picture.

5

6




Write ch or s (for the zh sound) on each line to complete the name of the picture.






Write z or th on each line to complete the name of the picture.




Write ch or sh on each line to complete the name of the picture.



7

8




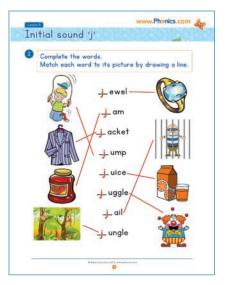
© Blake Education 2015 www.phonics.com

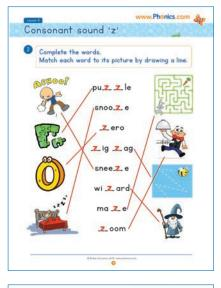



Answers














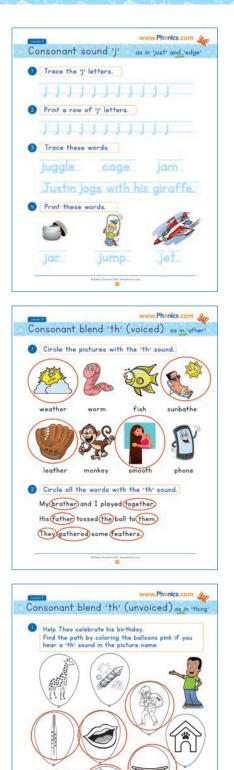







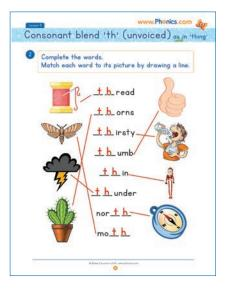



Answers



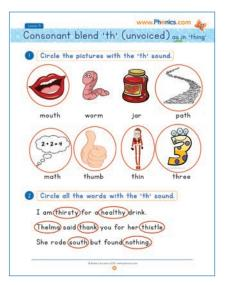











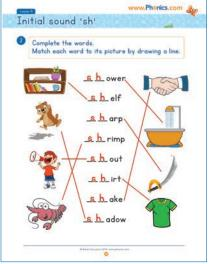


H




Answers
























Answers












www.Phonics.com
Consonant blend 'ch' as in 'catch' and 'future'
Trace the 'ch' letters.
ch ch ch ch ch ch
Print a row of 'ch' letters.
ch ch ch ch ch ch
3 Trace these words.
chest sandwich picture
Chuck eats chips for lunch.
Print these words.
🍬 🤹 🐓
chain patch chicken
ti there Tourism 2011 every pleases can







© Blake Education 2015 www.phonics.com





Answers

