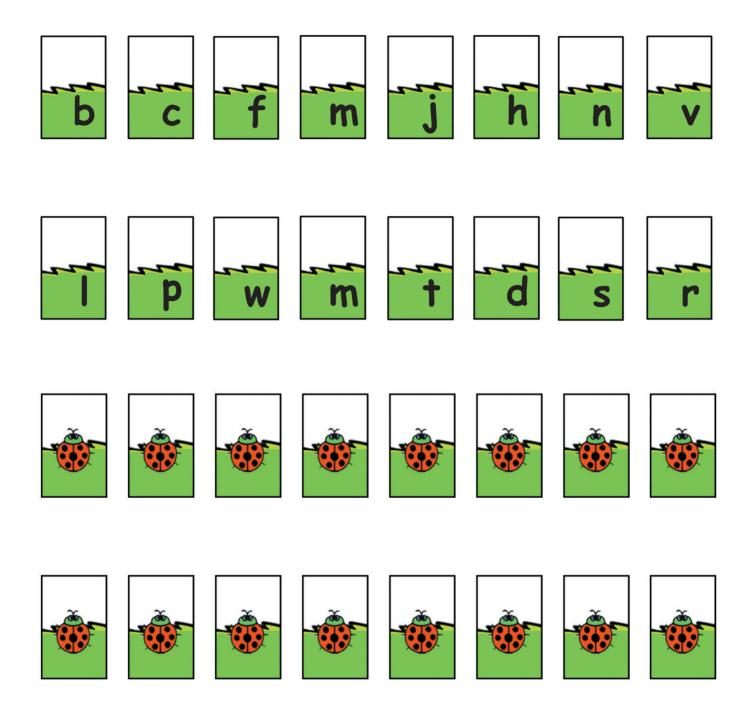
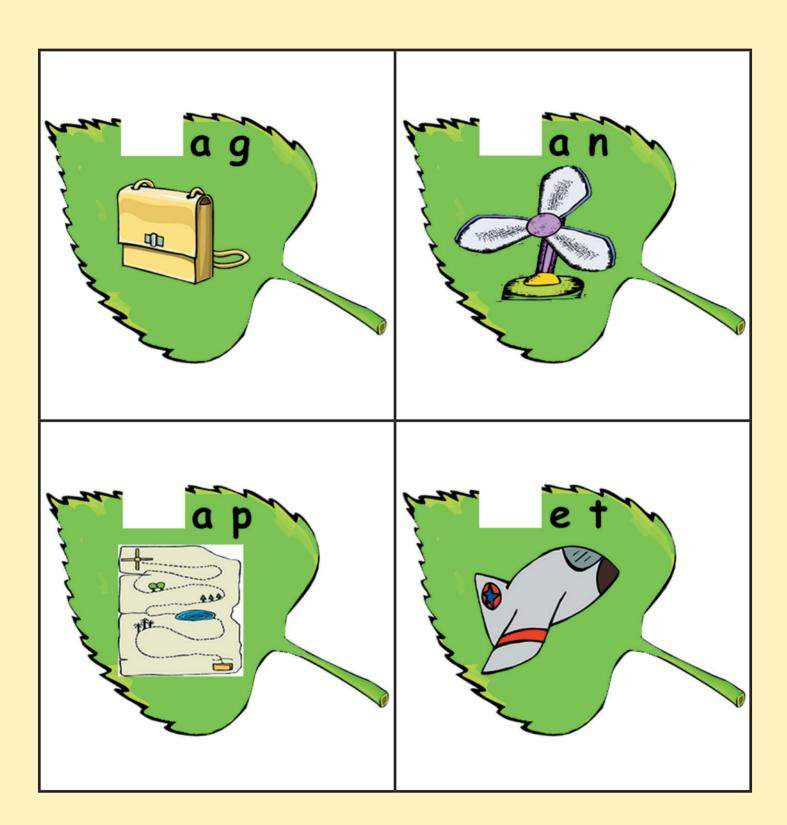




(Players 1–4)

- Distribute the leaves equally amongst the players.
- Place the pegs letter-side down, bug-side up in the middle of the group.
- 3. Take turns to choose a peg.
- 4. Say the word slowly, listening to the sounds. If the initial sound on the peg is the missing letter on the leaf, peg it on to complete the word. If it is not, return it to the middle of the group.
- The first player to match all leaves with a peg is the winner.





Literacy Games – Book 2 © 2015 Blake Education


Bug Bites

Literacy Games – Book 2 © 2015 Blake Education

Bug Bites

Literacy Games – Book 2 © 2015 Blake Education

Bug Bites



Literacy Games – Book 2 © 2015 Blake Education

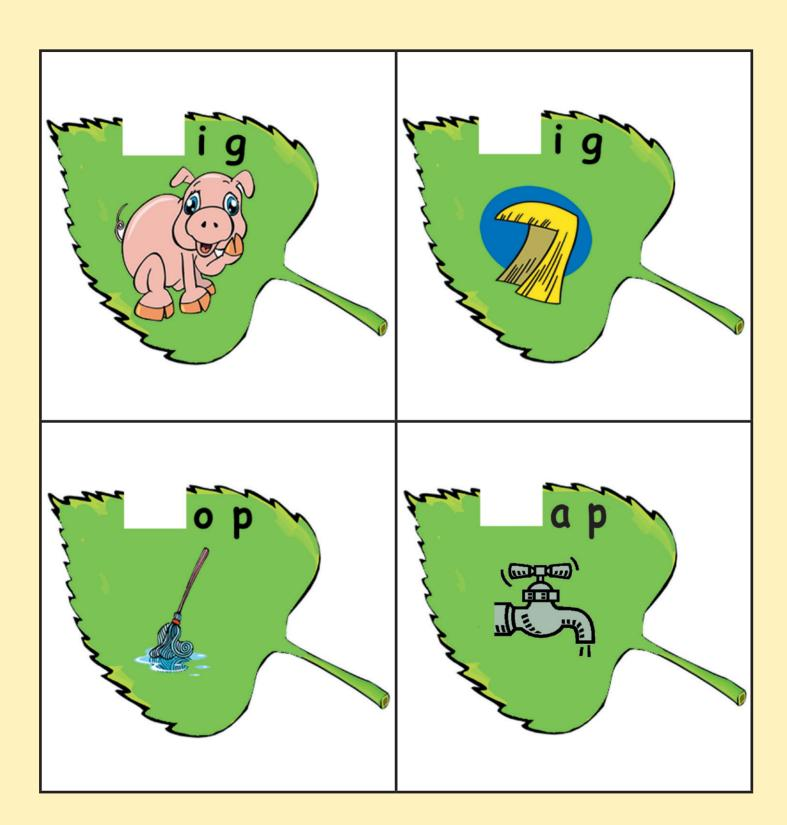
Bug Bites

Literacy Games – Book 2 © 2015 Blake Education

Bug Bites

Literacy Games – Book 2 © 2015 Blake Education

Bug Bites



Literacy Games – Book 2 © 2015 Blake Education


Bug Bites

Literacy Games – Book 2 © 2015 Blake Education

Bug Bites

Literacy Games – Book 2 © 2015 Blake Education

Bug Bites



Literacy Games – Book 2 © 2015 Blake Education

Bug Bites

Literacy Games – Book 2 © 2015 Blake Education

Bug Bites

Literacy Games – Book 2 © 2015 Blake Education

Bug Bites

Name _____



Look at the pictures. Say each word slowly and complete the word by writing in the missing sound.

_ ag	_ et	_ en

_ un	_ ip	_ ox
ig	_ an	_ 0g